Air Conditioning


Product Information

WR2 Series (22-36hp) Water Cooled Condensing Unit Simultaneous

Heating and Cooling with Double Heat Recovery

Making a World of Difference

CITY MULTI



Ideal where outdoor space is limited, building heat recovery and efficiency is demanded and a water loop is available, City Multi WR2 Water Cooled models provide the ultimate solution for the majority of applications including hotels, offices, leisure, retail and high end residential.

First developed 15 years ago, the City Multi Water Cooled system utilises water instead of air as an energy transfer medium, but benefits from all the same technology and flexibility of an air sourced VRF.

Key Features

- High efficiency, modular systems, with ability to recover energy between units on the water circuit, in either a closed loop or open loop building or ground source application
- Benefits from all wide indoor unit range and advanced control options
- Very low impact footprint and service space requirements, ideal for internal location



Cooling | Heating | Ventilation | Controls

Product Information

Air Conditioning

WR2 Series (22-36hp)

Water Cooled Condensing Unit Simultaneous Heating and Cooling with Double Heat Recovery

Making a World of Difference



CONDENSING UNITS		PQRY-P550YLM-A	PQRY-P550YSLM-A	PQRY-P600YLM-A	PQRY-P600YSLM-A	PQRY-P700YSLM-A	PQRY-P750YSLM-A	PQRY-P800YSLM-A	PQRY-P850YSLM-A	PQRY-P900YSLM-A
CAPACITY (kW)	Heating (nominal)	69.0	69.0	76.5	76.5	88.0	95.0	100.0	108.0	113.0
	Cooling (nominal)	63.0	63.0	69.0	69.0	80.0	85.0	90.0	96.0	101.0
POWER INPUT (kW)	Heating (nominal)	12.27	11.31	14.51	12.75	14.73	15.90	16.75	18.49	19.74
	Cooling (nominal)	12.54	11.55	14.49	12.84	14.73	15.64	16.57	18.03	19.38
OPERATING WATER VOLUME (m ³ /h)		6.0 ~ 14.4	$3.0 + 3.0 \sim 7.2 + 7.2$	6.0 ~ 14.4	3.0 + 3.0 ~ 7.2 + 7.2	4.5 + 4.5 ~ 11.6 + 11.6	4.5 + 4.5 ~ 11.6 + 11.6	4.5 + 4.5 ~ 11.6 + 11.6	4.5+4.5~11.6+11.6	4.5+4.5~11.6+11.6
GUARANTEED OPERATING RANGE (°C) Heating / Cooling		-5~45 / -5~45	-5~45 / -5~45	-5~45 / -5~45	-5~45 / -5~45	-5~45 / -5~45	-5~45 / -5~45	-5~45 / -5~45	-5~45 / -5~45	-5~45 / -5~45
COP / EER (nominal)		5.62 / 5.02	6.10 / 5.45	5.27 / 4.76	6.00 / 5.37	5.97 / 5.43	5.97 / 5.43	5.97 / 5.43	5.84 / 5.32	5.72 / 5.21
SCOP / SEER		5.86 / 7.81	6.33 / 8.36	6.03 / 6.93	6.83 / 7.78	6.40 / 7.83	6.51 / 7.93	6.75 / 7.83	6.72 / 7.68	7.20 / 7.52
MAX NO. OF CONNECTABLE INDOOR UNITS		50	50	50	50	50	50	50	50	50
MAX CONNECTABLE CAPACITY		50 ~ 150%	50 ~ 150%	50 ~ 150%	50 ~ 150%	50 ~ 150%	50 ~ 150%	50 ~ 150%	50 ~ 150%	50 ~ 150%
PIPE SIZE mm (in)	Gas	28.58 (1 1/8")	28.58 (1 1/8")	34.93 (1 3/8")	34.93 (1 3/8")	34.93 (1 3/8")	34.93 (1 3/8")	34.93 (1 3/8")	41.28 (1 5/8")	41.28 (1 5/8")
	Liquid	22.2 (7/8")**	22.2 (7/8")**	22.2 (7/8")**	22.2 (7/8")**	28.58 (1 1/8")	28.58 (1 1/8")	28.58 (1 1/8")	28.58 (1 1/8")	28.58 (1 1/8")
SOUND PRESSURE LEVEL (dBA)		56.5	55	56.5	57	55	55	55	56	57
SOUND POWER LEVEL (dBA)		71.5	69	73	71	69	69	69	71.5	73
WEIGHT (kg)		246	172 + 172	246	172 + 172	216 + 216	216 + 216	216 + 216	216 + 216	216 + 216
DIMENSIONS (mm)	Width	880	880 + 880	880	880 + 880	880 + 880	880 + 880	880 + 880	880 + 880	880 + 880
	Depth	550	550	550	550	550	550	550	550	550
	Height	1450	1100	1450	1100	1450	1450	1450	1450	1450
ELECTRICAL SUPPLY*		380-415v, 50Hz	380-415v, 50Hz	380-415v, 50Hz	380-415v, 50Hz	380-415v, 50Hz	380-415v, 50Hz	380-415v, 50Hz	380-415v, 50Hz	380-415v, 50Hz
PHASE*		Three	Three	Three	Three	Three	Three	Three	Three	Three
STARTING CURRENT (A)		8	8/8	8	8/8	8/8	8/8	8/8	8/8	8/8
NOMINAL SYSTEM RUNNING CURRENT (A)* Heating / Cooling [MAX] 1		18.9 / 19.3 [40.5]	17.4/17.8[18.6+16.1]	22.4 / 22.3 [40.5]	19.7/19.8[18.6+18.6]	22.7/22.7 [23.1+23.1]	24.5/24.1 [27.6+23.1]	25.8/25.6 [27.6+27.6]	28.5/27.8[32.9+27.6]	30.5/29.9 [32.9+32.9]
FUSE RATING (BS88) - HRC (A)*		1 x 50A	1 x 20A / 1 x 20A	1 x 50A	1 x 20A / 1 x 20A	1 x 25A / 1 x 25A	1 x 32A / 1 x 25A	1 x 32A / 1 x 32A	1 x 40A / 1 x 32A	1 x 40A / 1 x 40A
MAINS CABLE No. Cores*		4 + earth	4 + earth	4 + earth	4 + earth	4 + earth	4 + earth	4 + earth	4 + earth	4 + earth
CHARGE REFRIGERANT (kg) / CO2 EQUIVALENT (t) R410A (GWP 2088)		11.7 / 24.4	10.0 / 20.9	11.7 / 24.4	10.0 / 20.9	12.0 / 25.1	12.0 / 25.1	12.0 / 25.1	12.0 / 25.1	12.0 / 25.1
MAX ADDITIONAL REFRIGERANT (kg) / CO $_2$ EQUIVALENT (t) R410A (GWP 2088)		57.0 / 119.0	61.5 / 128.4	58.0 / 121.1	64.5 / 134.7	72.0 / 150.3	74.0 / 154.5	74.0 / 154.5	76.0 / 158.7	76.0 / 158.7

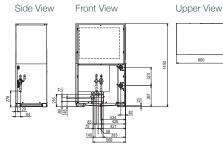
Note: *A separate power supply is required for each module. Where more than one figure is quoted there are multiple modules. Price includes Twinning Kit where necessary. Condensing unit must be installed inside a building.

PIPING RESTRICTIONS	PQRY-P550-900Y(S)LM-A
TOTAL PIPING LENGTH	750m max*² (500m)
FURTHEST PIPING LENGTH	165m max
BETWEEN CONDENSING UNIT AND BC CONTROLLER (MASTER) - LENGTH	110m max*3
BETWEEN INDOOR AND BC CONTROLLER (MASTER/SLAVE) - LENGTH	60m max*4 (40m)
BETWEEN INDOOR AND CONDENSING UNIT - HEIGHT	50m max (40m*1)
BETWEEN INDOOR AND INDOOR - HEIGHT	30m max
BETWEEN INDOOR AND BC CONTROLLER (MASTER/SLAVE) - HEIGHT	15m max
BETWEEN BC CONTROLLER (MASTER) AND BC CONTROLLER (SLAVE) - HEIGHT	15m max (10m*5)
BETWEEN INDOOR AND BC CONTROLLER (MASTER/SLAVE) - HEIGHT	15m max

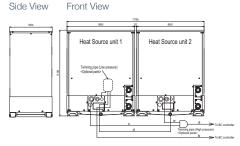
Notes: *1 When condensing unit is below indoor. *2 Distance between condensing unit and BC Controller is 10m or less. *3 Total piping length is 500m or less. *4 Height difference between the Master BC Controller and furthest indoor unit is 0m and no size P200 or P250 indoor unit is used. *5 When using 2 sub BC Controllers, the height between them should be considered.

PRODUCT DIMENSIONS

PQRY-P550/600YLM-A

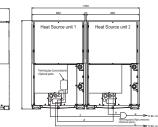


PQRY-P550/600YSLM-A



PQRY-P700/750/800/850/900YSLM-A

Side View Front View





Telephone: 01707 282880

email: air.conditioning@meuk.mee.com

web: airconditioning.mitsubishielectric.co.uk

UNITED KINGDOM Mitsubishi Electric Europe Living Environment Systems Division

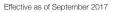
Travellers Lane, Hatfield, Hertfordshire, AL10 8XB, England General Enquiries Telephone: 01707 282880 Fax: 01707 278881 IRELAND Mitsubishi Electric Europe Westgate Business Park, Ballymount, Dublin 24, Ireland

Telephone: Dublin (01) 419 8800 Fax: Dublin (01) 419 8890 International code: (003531)

Country of origin: United Kingdom – Japan – Thaland – Malaysia. (Mitsubishi Electric Europe 2017. Mitsubishi and Mitsubishi Electric are trademarks of Mitsubishi Electric Europe B.V. The company reserves the right to make any variation in technical specification to the equipment described, or to withdraw or replace products without prior notification or public announcement. Mitsubishi Electric is constantly developing and improving its products. All descriptions, illustrations, drawing and specifications in the equipment described, or to withdraw or genee products without prior notification or public announcement. Mitsubishi Electric is constantly developing and improving its products. All descriptions, illustrations, drawing and specifications in this publication present on typication present on the general and shall not the mark of any contract. All goods are supplied subject to the Company's General Conditions of Sale, a copy of which is available on request. Third-party product and brand manes may be trademarks or registered trademarks of their respective owners.

Note: The fuse rating is for guidance only. Please refer to the relevant databook for detailed specification. It is the responsibility of a qualified electricial regimeer to select the correct cable size and fuse rating based on current regulation and site specific conditions. Mitsubishi Electric's air conditioning equipment and heat pump systems contain a fluorinated greenhouse gas, P410A (GWP-2089), R32 (GWP-575), R407C (GWP-1774) or R134a (GWP-1740). These GWP values are based on Regulation (EU) No 517/2014 from PCC 4th edition. In case of Regulation (EU) No.626/2011 from IPCC 3rd edition, these are as follows. R410A (GWP-1975), R32 (GWP-550), R407C (GWP-1650) or R134a (GWP-1030).





mitsubishielectric2

Gateway

ww.greengateway.mitsubishielectric.co.uk

Mitsubishi Electric UK's commitment to the environment

> Follow us @meuk_les Follow us @green_gateway

in

You

Mitsubishi Electric Living Environmental Systems UK

thehub.mitsubishielectric.co.uk